POWER HOUSE MARINE GENSET PHD7AT

88-135 kVA (70-108 kWe) at 1500 rpm 50 Hz/400V, 110-143 kVA (88-114 kWe) at 1800 rpm 60 Hz/440V

Power House Genset System

The Power House Genset systems are the complete solution for a ship's onboard power requirements. From a company de dicated to the marine industry you not only get reliable marine diesels, well-matched generators and a monitoring system, but also a wide range of other products and services to optimize your investment.

Each Power House Genset is factory built fully adapted to the customer's requirements and comes complete with engine, generator and monitoring system, all tested and ready for installation onboard. A complete set of documentation will be delivered with the set according to Volvo's high quality publication standard.

Reliable and powerful

The PHD7A T is a highly reliable marine Genset. The engine and generators are type approved by all major classification societies and the complete Genset can be delivered with com-plete classification certificates directly from factory. Wellmatched components combined with an injection system and a turbo opti-mized for Genset applications provides fast response to load variations.

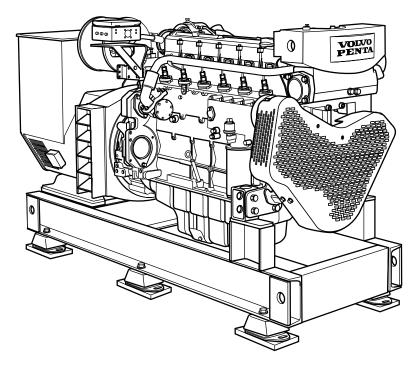
Robust and silent

A rigid in-line cylinder block with generously dimensioned crankshaft bearings, together with water-cooled exhaust manifold and turbo, are just some of the design features making this silent running and sturdy engine. The owner of a PHD7A T not only benefits from many hours of trouble-free operation, but also enjoys improved onboard comfort.

Economical and service friendly

Price is not the only concern when investing in a new Genset. As confirmed by marine professionals, it is the operational costs, such as cost for fuel, spare parts, service and maintenance, that make the real difference in economy.

The PHD7A T is equipped with unit pumps that control the fuel distribution for each cyl-inder. Six-hole high-pressure injection nozzles optimize the fuel-air mixture. This improved combustion results in high thermal efficiency, low fuel consumption and reduced exhaust emissions.



Easily accessible maintenance points and single side servicing contribute to the ease of servicing the engine. Liners of wet and replaceable type, inclined connecting rod caps and replaceable valve seats make even major maintenance possible to carry out onboard.

Technical Data Engine

rechinical Data Engine		
Engine brand	.Volvo Penta	
Engine designation	.D7A T	
No. of cylinders and configuration	. in-line 6	
Method of operation	4-stroke, direct-i	njected, turbocharged
	.diesel engine	
Bore, mm	.108	
Stroke,mm	.130	
Displacement, I	.7.15	
Compression ratio	17.5:1	
	1500 rpm	1800 rpm
Crankshaft Power HE Cooling, kW	116	122
Crankshaft Power RC Cooling, kW	. 112	115
Crankshaft Power KC Cooling, kW	. 116	122
Specific fuel consumption KC, g/kWh	. 215 (50%)	226 (50%)
	215 (75%)	216 (75%)
	219 (100%)	215 (100%)
Recommended fuel to conform to MD	O-DMX or MDO-I	DMA acc. to ISO 8217

10% overload available acc. to class requirements. Fuel temperature 40°C (104°F). Technical data according to ISO 3046 Fuel Stop Power with a tolerance \pm 4%. Fuel with a lower calorific value of 42700 kJ/kg and density of 840 g/liter at 15°C (60°F). Merchant fuel may differ from this specification which will influence engine power output and fuel consumption.

Safely supported

Power House has a well-established, well-trained, network of authorized service deal-ers in more than 100 countries throughout the world. These service centers offer Genuine Volvo Penta Parts as well as skilled service personnel to help you protect your investment.

PHD7AT

Technical description

Complete Genset

- High system efficiency as a result of wellmatched components
- Components of highest quality from well reputed suppliers
- Mono-block engine/generator rigidly mounted on a common bed frame
- Engine directly coupled to generator via a flexplate
- Flexible mountings including welding plates mounted under the frame
- Total torsion compatibility confirmed by advanced calculations
- Full protection of rotating parts
- Set painted in Power House blue

Engine and block

- Cylinder block, head and flywheel housing made of cast iron
- Belt guard
- 11.5" flywheel with SAE 2 housing
- Nitrocarburized transmission gears
- Press-hardened crankshaft
- Forged aluminum pistons
- Cylinder liners of wet type
- Exhaust elbow, dry, with integrated flexible compensator

Lubrication system

- Oil filler in valve cover
- Manual oil drain pump
- Lubrication oil pump of rotor type
- Freshwater-cooled oil cooler
- Full flow oil filters of spin-on type
- Closed crankcase ventilation system

Fuel system

- Fuel feed pump
- Jacketed fuel pipes
- Fine fuel filter of spin-on type
- Unit pumps

specially

- Six-hole injectors
- Mechanical governor with smoke delimiter
- Fuel stopping solenoid 24V

Heat Exchanger cooled system (HE)

- For seawater-cooled Gensets
- V-belt-driven freshwater pump
- Gear-driven seawater pump
- Engine-mounted tubular heat exchanger with integrated expansion tank

Control and monitoring system MCC

Volvo Penta MCC system is an engine

control and monitoring system designed

to meet the demanding needs of the marine

commercial market for both electronically and mechanically controlled engines. The

system is easily integrated into the ship's

control system. All readings are displayed

on the MCU adjust-able graphical LCD

computer system either via

both as horizontal bars and as digital values

screen. The MCU interfac-es with the ship's

Radiator cooled cooling system (RC)

- For air-cooled Gensets
- Belt-driven freshwater pump

V-belt-driven radiator fan

Keel cooled system (KC)

- 1-circuit keel cooling system
- Belt-driven freshwater pump
- Engine-mounted expansion tank

Generator

- Temperature rise class F
- Tropical insulation class H
- Generator equipped with spacious terminal box
- Stator winding as standard with short 2/3 pitch winding, ideal for nonlinear load (thyristor load)
- 4-pole, brushless, AC marine generator
- Dynamically balanced rotor
- Automatic Voltage Regulator (AVR) for _ accurate voltage regulation
- Permanent magnet mounted on generator for independent power supply to AVR
- Permanent magnet system to obtain hard performance on motor start and to deliver stationary short circuit current
- Heavy damper cage for parallel operation and very low subtransient reactance values
- Single bearing generator as standard Windings are 12 wire reconnectable
- Voltage available range up to 690V
- IP23 enclosure as standard
- Anti condensation heating

Optional equipment

Engine

- Twin oil filter with change over valve
- _ GAC electronic governor
- Single or twin fuel/water separating pre
- filter
- Twin fuel filters
- Silencer, dry, with or without spark arrestor
- Electrical or air starting systems available

an RS232 port and a standard Modbus

potential free contacts. All actions are

displayed with text mes-sages, in any specified language, and logged according to

outputs, allowing the controller to be

programming.

protocol or via any of the large number of

running hours of occurrence in a non-erasable

memory. The unit provides a highly flexible

solution, featuring configurable inputs and

customized to a particular application or requirement without complicated

Hydraulic starting system only on special request for RC

Non classified control system

- 2-pole 24V system including:
- Oil pressure shutdown
- (not for emergency sets) Oil pressure gauge (optional)
- Coolant temp shutdown
- (not for emergency sets)
- Coolant temp gauge (optional)
- Coolant level shutdown
- (not for emergency sets)
- Overspeed shutdown
- Battery charging alarm
- Rpm gauge _
- Hour counter
- Instrument panel for second control station _
- Extension cables in different lengths

Classified control and monitoring system MCC

- Alarm and monitoring functions according to classification
- Optional functions on request
- Modbus
- Configurable inputs and outputs _
- SDU, shutdown unit, includes all shutdown functions required by classification societies

Generator

Air inlet filters according to IP23

Engine heater 230V/820W

2-pole 28V/55A alternator

Batteries 14V/140A

Battery charger

ommendations

change without notice.

Droop-kit

Miscellaneous

_

_

- Thermistors mounted in generator (1 or 2 per phase) for temperature measurement of windings in generator including relays for potential free contacts
- PT100 elements mounted in generator (1 or 2 per phase) for temperature measure-ment of windings in generator

Synchronization unit (for GAC system)

Contact your local Power House dealer for further information.

Not all models, standard equipment and accessories are available in all countries. All specifications are subject to

The engine illustrated may not be entirely identical to production standard engines.

Spare parts according to classification rec-

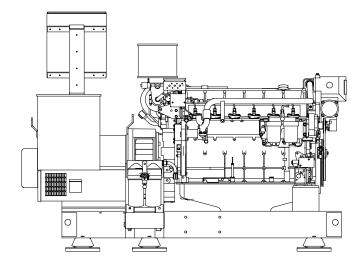
0000000000

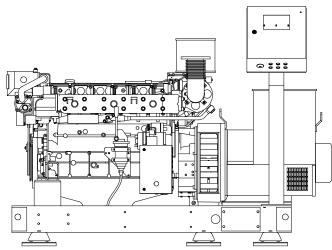
0

999999999999999999999999999999999999

Load sharing unit (for GAC system)

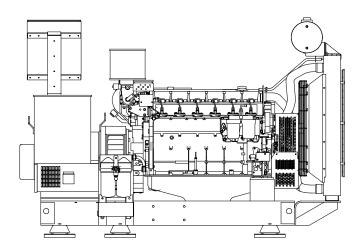
PHD7AT





Technical Data HE Genset

Teerinioa Bata TE acheet
Power output at 1500 rpm 50H/400Vz, kVA (kWe)
PHD7A T / UCM274E-1 113 (90)
PHD7A T / UCM274F-1 135 (108)
Power output at 1800 rpm 60Hz/440V, kVA (kWe)
PHD7A T / UCM274E-1 131 (105)
PHD7A T / UCM274F-1 143 (114)
10% overload available according to class requirements.
Fuel temperature 40°C (104°F). Technical data according to ISO 3046 Fuel Stop Power and ISO 8665. Fuel with a lower calorific value of 42700 kJ/kg and density of 840 g/liter at 15°C (60°F). Merchant fuel may differ from this specification which will influence engine power output and fuel consumption.

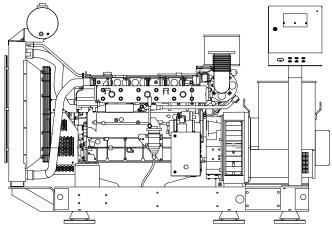


Technical Data RC Genset

Power output at 1500 rpm 50Hz/400V, kVA (kWe)

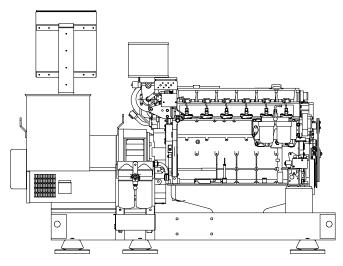
PHD7A T / UCM274D-1	
PHD7A T / UCM274F-1 130 (104)	
Power output at 1800 rpm 60Hz/440V, kVA (kWe)	
PHD7A T / UCM274D-1	
PHD7A T / UCM274F-1 134 (107)	
10% overload available according to class requirements.	
Evolutions and the 4000 (40.40E). To shall also a second in the 100, 00.40 Evol. Other Devolution	

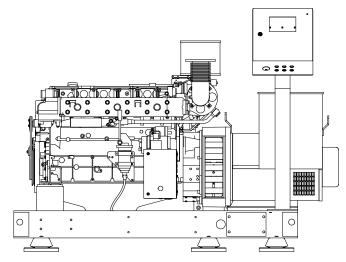
Tu% overload available according to class requirements. Fuel temperature 40°C (104°F). Technical data according to ISO 3046 Fuel Stop Power and ISO 8665. Fuel with a lower calorific value of 42700 kJ/kg and density of 840 g/liter at 15°C (60°F). Merchant fuel may differ from this specification which will influence engine power output and fuel consumption.



Dimensions L x W x H_1/H_2 (mm), not for installation
PHD7A T / UCM274D-1
PHD7A T / UCM274F-1
Dry weight, kg
PHD7A T / UCM274D-1
PHD7A T / UCM274F-1 1620
H ₁ = Height including exhaust compensator
H ₂ = Total genset height including expansion
tank

PHD7AT





Technical Data KC Genset

Power output at 1500 rpm 50Hz/400V, kVA (kWe)
PHD7A T / UCM274E-1 113 (90)
PHD7A T / UCM274F-1 135 (108)
Power output at 1800 rpm 60Hz/440V, kVA (kWe)
PHD7A T / UCM274E-1
PHD7A T / UCM274F-1
10% overload available according to class requirements.
Fuel temperature 40°C (104°F). Technical data according to ISO 3046 Fuel Stop Power
and ISO 8665. Fuel with a lower calorific value of 42700 kJ/kg and density of 840 g/liter at
4500 (0005) Manshart ford and differ from this and differ the difference with the

 15°C (60°F). Merchant fuel may differ from this specification which will influence engine power output and fuel consumption.

Dimensions L x W x H_1/H_2 (mm), not for installation
PHD7A T / UCM274E-1
PHD7A T / UCM274F-1 2154 x 1157 x 1275/1614
Dry weight, kg
PHD7A T / UCM274E-1 1465
PHD7A T / UCM274F-1 1500
$H_1 =$ Height including exhaust compensator $H_2 =$ Total genset height

including control box

